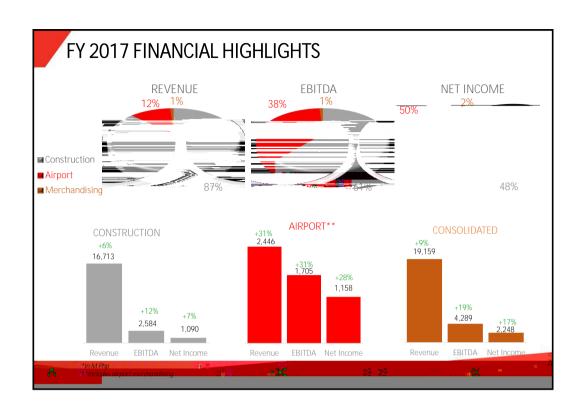


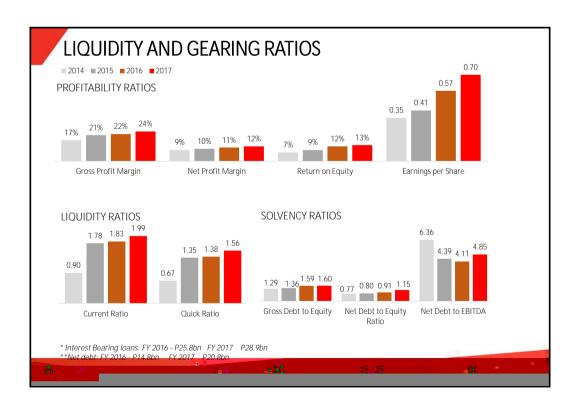
CONSOLIDATED INCOME STATEMENT

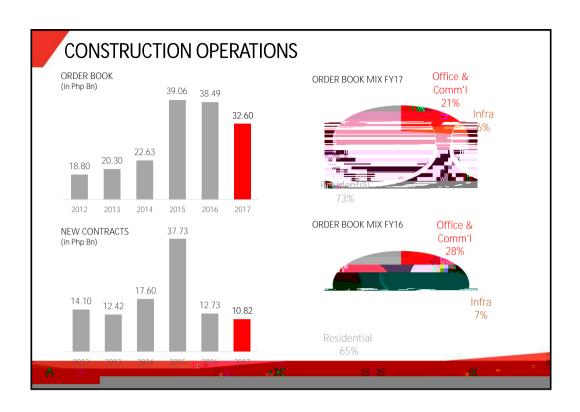
In Php M	FY 2017	FY 2016		%	Remarks
Total Revenues	19,159	17,658	1,501	9%	Exceeded guidance at +6%
Construction	16,713	17,786	926	6%	Exceeded guidance at +5%
Airport Operations	2,298	1,872	426	23%	Exceeded guidance at +12%
Airport Merchandising	148	-	148	100%	
Direct Costs	14,545	13,787	758	5%	
Construction	14,084	13,426	658	5%	
Airport Operations	420	361	59	16%	
Airport Merchandising	41	-	41	100%	
Gross Profit	4,614	3,871	743	19%	
Other Operating Expenses	1,191	1,092	100	9%	
Operating Profit	3,423	2,779	644	23%	
Other Income (Charges)	(596)	(411)	(185)	45%	OTL on sale of retail Tbills; impairment loss
Profit before tax	2,827	2,368	459	19%	
Tax Expense	579	448	131	29%	
8 3	1100		17.		25 25 × X * *




FY 2017 MARGIN PERFORMANCE

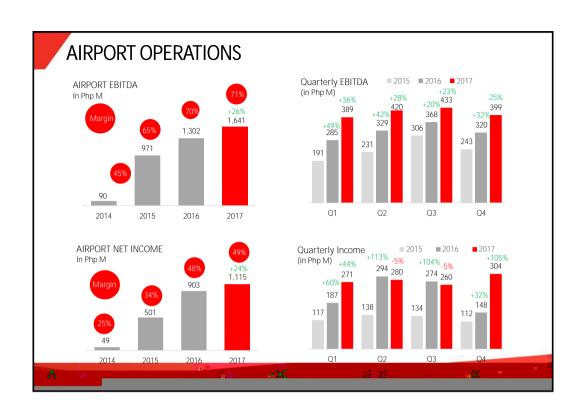
n Php M	31-Dec-17	31-Dec-16	Movement	% Change
Cash & Financial Assets	8,140	10,938	(2,798)	(26%)
Other Current Assets	10,559	10,033	526	5%
Total Current Assets	18,699	20,971	(2,272)	(10%)
Concession Assets	25,608	20,339	5,269	26%
Total Non Current Assets	35,719	30,113	5,606	19%
Total Assets	54,418	51,085	3,331	7%
Current Liabilities	9,413	11,459	(2,046)	(18%)
Non Current Liabilities	26,869	23,416	3,453	15%
Total Liabilities	36,282	34,875	1,407	4%
Equity	18,136	16,210	1,926	12%





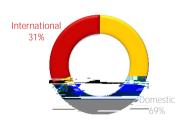







AIRPORT OPERATIONS











UNSOLICITED PROPOSAL FOR MCIA

Submitted last 07 June 2017 Investment: P208 billion (US\$4 billion) Three Main Phases:

- 1. Takeover airside facility and subsequently undertake the following:
- a. rehabilitation of the existing runway and taxiways
- b. construction of an additional full length



This presentation was prepared solely and exclusively for discussion purposes. This presentation and/or any

